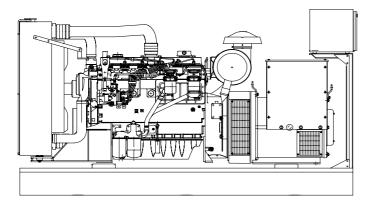
CUKUROVA GENERATOR SYSTEMS

1500 Rpm, 50Hz, 400V

Perkins 1006TAG diesel engine

Diesel Generator

Mecc Alte ECP34-2L/4 alternator









Standard Generator Features

- AMF, Automatic mains failure unit
- Heavy duty type, 6 cylinder, water cooled engine
- ♦ 50°C tropical type radiator
- Starter motor
- ♦ Lead acid battery
- Charging alternator
- > Battery charge redressor
- Heavy duty, brushless type alternator
- ♦ Base frame with anti-vibration units
- Industrial type silencers
- Flexible exhaust compensator
- Block water heater unit
- ♦ Control panel with digital-automatic main control module
- Fan, fan drive, charging alternator drive and all rotating parts covered
- Radiator matrix covered by metal mesh against the mechanical damages
- Fabricated and welded steel base frame
- Anti-vibration mountings
- Engine and alternator manufacturer test reports
- Factory load, performance and function tests

Optional Features

- Automatic load transfer panel
- Automatic syncronization and power sharing systems
- ♦ Soundproof canopy
- Container type enclosers
- ♦ Road trailer
- ♦ Job-site trailer
- Protection circuit breaker
- ♦ Air start
- ♦ Remote type radiator
- Base fuel tank
- External type fuel tank
- ♦ Automatic fuel transfer system
- Residential silencer

Model	Standby		Prime	
	kVA	kW	kVA	kW
CJ150PC	156	125	141	113

APPLICATION DATA

Perkins 1006TAG Engine

Standard Features

Economic Power

- Single side servicing for reduced service time and cost.
- Unique Fastarm combustion system enables high power output plus low fuel consumption.
- Electronic governor gives close control

Clean, Efficient Power

Operator and environmentally friendly with low noise, rapid startibility and low emissions that satisfy TA Luft requirements.

Durable Power

- Maximum cooling efficiency is provided by gear driven water pump and independent fan drive
- Leak free operation is ensured by Viton crankshaft seals and sophisticated controlled swell joints, giving protection in the thoughest conditions.
- Inserted valve seats, oil spray cooled pistons and compact plate cooler give enhanced engine life.

Relaible power

*Wherever a Perkins' Electropak engine is put into service, it will never be far from the support provided by a global network of 4000 distributors and dealers, all backed by a part distribution centre giving 24 hours service, 365 days a year.

Model	Standby kW		Prime kW	
Model	Gross	Net	Gross	Net
1006TAG	141	133.5	128.4	121

Lubricating System

Type Pressurized Capacity, Liters 19 300-340 Lub oil pressure (min), kPa

- ◆Flat bottomed aluminium fan ♦Spin-on ful flow oil filters
- ♦Oil cooler

Fuel System

Type of injection system Direct injection

Bosch/RSU/4 hole (0.35 mm diameter) Fuel atomiser

Fuel injection Pump Rotary/Stanadyne DB4

Delivery/hour at 1500rev/min, Liters 122.4

Governor type Electronic, Perkins LCS2

- *Electronic governor speed control to ISO5514 classA0, ISO3046-4M3
- Rotary type fuel injection pump
- ♦Twin spin-on full flow oil filters
- ◆Cold start aid

Technical Specifications

Manufacturer **PERKINS** Model 1006TAG

4 cycle, water-cooled, diesel engine Type

Number of cylinders 6

Cylinder arrangement Vertical In-line

5.99 Displacement, Liters Bore X Stroke, mm 100 X 127 Compression Ratio 17.0:1

Direct injection Combustion System

Aspiration Turbocharged, air to air charge cooled Rotation Clockwise viewed from the front

141 Gross engine power, kWb Fan Power, kWm 7.5 BMEP gross, bar 19.64 8.78 Combustion air flow, m3 / min Exhaust gas temp.(after turbo), °C 585 Exhaust gas flow (after turbo),m3 / min 25.71 Mean piston speed, m / s 6.35

Electrical System

Alternator 12 Volt, 55 Amp Starter motor (DC) 12 Volt Oil pressure switch and coolant temperature switch

♦12 volt shut off solenoid energised to run

Fuel Consumption

liters per hour

%100 Load 31.5 L %75 Load 24.1 L 16.5 L %50 Load 206 g/kWh grams per kWh %110 Load %100 Load 206 g/kWh 210 g/kWh %75 Load

%50 Load

%110 Load

Cooling System

Type Tropical, heavy duty type

Ambient temperature, °C 50 Engine+Radiator coolant cap., Liters 37 22 Pressure cap setting, kPa 68.9

- ♦Thermostat controlled cooling system with gear driven water pump.
- ♦Fan drive and 25" pusher fan
- Radiator and piping with fan guards incorporating air-to-air charge cooler.

34.6 L

215 g/kWh

Mecc Alte ECP34-2L/4

Standard Features

Range

The ECO generators are available with a 50/60 Hz frequency, either with 2 poles ranging from 8 to 114 KVA or with 4 poles ranging from 6.5 to 3,000 KVA, with a single or double support. In order to couple them with the prime mover it is possible to choose among a wide range of flanges and couplings.

Mechanical Structure

The robust mechanical structure permits easy access to the connections and components during routine and extraordinary maintenance check-ups. The materials used for the manufacture of the mechanical structure are the following: FeP12 steel for the frame, C45 steel for the shaft and cast iron for the end-brackets.

The standard degree of protection is IP21 or IP23; upon the customer's request, other higher degrees of protection, such as IP45, IP54, etc., are available.

Insulation And Impregnation

Insulation is of class H standard. Impregnation is made with tropicalized epoxy resins by dipping and dripping, whilst for the high voltage parts by vacuum, so that the insulation level is always very good. In the highpower models, the stator windings undergo a further insulation. Special treatments for particular environmental conditions are available on request.

Regulation

The self-regulation is obtained through an electronic regulator.

The regulator is fed by an auxiliary winding which guarantees an almost constant supply under any possible operating condition of the generator.

The ECO series can be equipped with the new interchangeable U.V.R.6-F or S.R.7/2-G regulator, ensuring the same performance.

Voltage Accuracy

The voltage accuracy is $\pm 1\%$ in static condition with any power factor and with speed variation between 5% and $\pm 30\%$ with reference to the rated speed.

Voltage Regulation

The voltage can be regulated by the "VOLT" potentiometer of the electronic regulator. By connecting a 100K potentiometer in the proper terminals it is also possible to obtain a remote voltage regulation in a range of 5% of the rated voltage.

Standards

The entire series is manufactured according to and complies with the most common specifications such as CEI 2-3, IEC 34-1, EN 60034-1, VDE 0530, BS 4999-5000, CAN/CSA–C22.2 $N^{\circ}14-95-N^{\circ}100-95;$ special versions are available on request to meet specific specifications and regulations.

Model	Standby		Prime	
Model	kVA	kW	kVA	kW
ECP34-2L/4	164	131	150	120

Technical Specifications

Standby power at rated voltage, kVA

Manufacturer Mecc Alte
Model ECP34-2L/4

Type 4-Poles, Rotating Field, Brushless

164

93.2 Efficiency, % 8.0 Power factor Phase 3 Frequency, Hz 50 Speed, Rpm 1500 Voltage, V 380/415 Excitation Self excited Stator winding 12 ends

Regulation Simplified Regulator, seventh generation

Voltage Regulator SR7/2
Voltage Regulation, % ± 1,5

R.F.I Suppression EN50081-1; EN50082-1; VDE0875K.

For others standards apply to factory

Waveform Distors.at f. load LL/LN % 1,7 / 1,8 Waveform Distors.at no load LL/LN % 2,3 / 2,4

Rotor with damping cage

Overspeed, Rpm 2250 Short circuit current >300% TIF Telephone Interference THF < 2% Insultion class H Stator Winding Resistance (20°C), Ω 0,015 Rotor Winding Resistance (20°C), Ω 3,577 DE bearing 6314.2RS NDE bearing 6311.2RS

Protection class IP 21 (other protection on request)

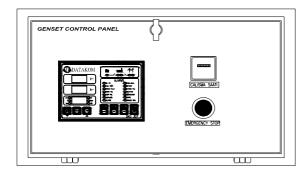
Optional Equipment

- ◆Anti Condensation Heaters
- ◆Air Filters
- ◆Temperature Indication RTD's
- **OWIND STATE OF A PROPERTY OF STATE OF**
- ♦SR7/2 AVR Simplified Regulator, seventh generation

control panel CJ150PC

Control Panel

Standard Equipments



- Datakom DKG307 digital automatic control module
- ◆Hourmeter
- ◆Emergency stop button

Features

Automatic mains failure with genset control and protection

Remote Start operation capability

Analogue temperature and oil pressure inputs

Genset KW and Power Factor measurement

Engine hours run counter

Periodic maintenance request display

165 programmable parameters

Battery backed-up real time clock

Weekly operation schedule programs

Daily, weekly, monthly exerciser

Event logging with time stamp

Statistical counters

Serial RS-232 data output for telemetry on PC

Free MS-Windows remote monitoring SW

Configurable analogue inputs: 2

Configurable digital inputs: 7

Configurable relay outputs: 2

Output expansion capability

Small dimensions (155x115x48mm)

Datakom DKG307 Control Module

Description

The DKG-307 is a comprehensive AMF unit for a single generating set operating in standby mode.

◆In AUTOMATIC position, DKG-307 monitors mains phase voltages and controls the automatic starting, stopping and load transfer of the generating set in case of a mains failure and once the generator is running, it monitors internal protections and external fault inputs. If a fault condition occurs, the unit shuts down the engine automatically and indicates the failure source with the corresponding red led lamp.

⋄The DKG-307 provides a comprehensive set of digitally adjustable timers, threshold levels, input and output configurations and operating sequences. The unauthorized access to program parameters is prevented by the program lock input.All programs may be modified via front panel pushbuttons, and do not require an external unit.

◆The fault conditions are considered in 2 categories as Warnings and Alarms. Measured values have separate programmable limits for warning and alarm conditions.

♦ The service request indicator lamp turns on at the expiration of either engine hours or time limits.

olt is possible to monitor the operation of the system locally or remotely with the WINDOWS based PC utility program.

The unit is designed for front panel mounting. It is fitted into the cut-out with the steel spring removed. Connections are made with 2 part plug and socket connectors.

Pushbutton Controls

STOP / START AUTO, TEST, MANUAL LCD PAGE

Input Functions display on LCD

Generator Volts Volts L1-N, L2-N, L3-N
Generator Volts Volts L1-L2, L2-L3, L3-L1

Generator Amps L1, L2, L3

Generator Frequency Hz

 Mains Volts
 Volts L1-N, L2-N, L3-N

 Mains Volts
 Volts L1-L2, L2-L3, L3-L1

Mains Frequency Hz
Engine Speed RPM
Plant Battery Volts Volts
Engine Hours Run Hour

Optional Input Functions

Engine Oil pressure kPa
Fuel level %
Engine Temperature °C

Alarm Channels

Under/over generator voltage

Over-curren

Under/over generator frequency

Under/over speed

Charge fail

Emergency stop

Low oil pressure

High engine temperature

Fail to start

Low/high DC battery voltage

Reverse power

Generator phase rotation error


Generator short-circuit protection

Loss of speed sensing signal

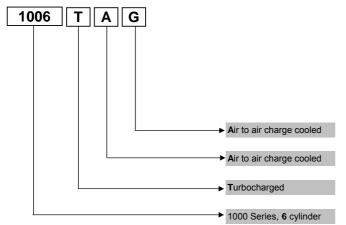
Mains out of limits

Model Codes and General Information

Cukurova Diesel Generator



Perkins 1000 Series Diesel Engine



Information

Power Ratings

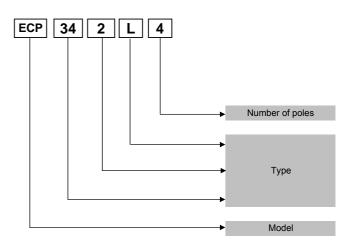
Standby power rating is for the supply of emergency power at variable load for the duration of the non-avalaibality of the mains power supply. No overload capacity is available at this rating. A standby rated engine should be sized for an avarage load factor of 80% based on published standby rating for 500 operating hours per year. Standby ratings should never be applied except in true emergency power failure conditions.

Prime power rating is available for unlimited hours per year with a variable load of which the average engine load factor is 80% of the published power rating, incorporation of a 10% overload for 1 hour in every 12 hours of operation which permitted

Continuous power rating is available for continuous full load operation. No overload is permitted.

Acc. to ISO 3046/1, BS 5514, DIN6271

Mecc Alte Alternator



Electric Formulas

Values	Formula		
kWe	kWm X E		
kWe	(U x I x 1.73 x pf) / 1000	kVA x pf	
kVA	(U x I x 1.73) / 1000	kWe / pf	
I (Amp)	(kWe x 1000) / (U x 1.73 x pf)	(kVA x 1000) / (U x 1.73)	
Frequency	(Rpm x N°Pole) / (2 x 60)		
Rpm	(2 x 60 x Frequency) / N°Pole		

 kWm: Mechanical Power
 I : Current (A)

 kWe: Electrical Power
 U : Voltage (V)

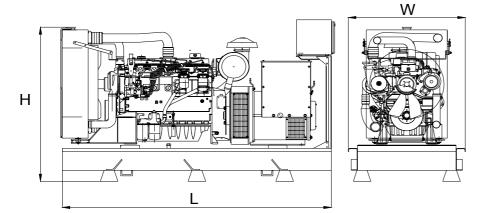
 pf : Power factor
 kVA : Power

E : Alternator efficiency Rpm: Revolutions per minute

1350 kg

General Dimensions

Standard Generator



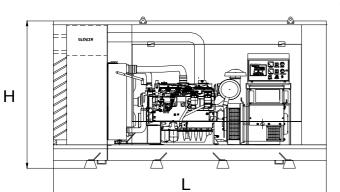
 Length, L
 2,3 m

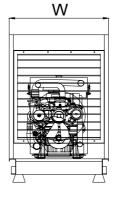
 Heigth, H
 1,5 m

 Width, W
 1 m

Weight, Total

Generator with Soundproof Canopy





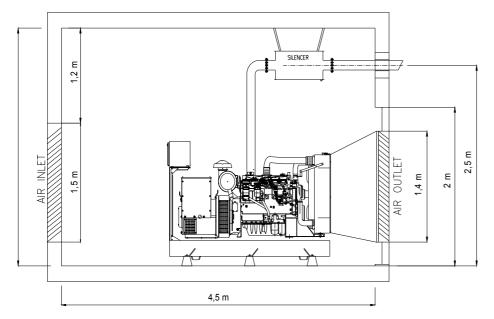
 Length, L
 3,3 m

 Heigth, H
 2 m

 Width, W
 1,2 m

 Weight, Total
 1850 kg

Generator Room Layout



Adove drawings amensions and weights are only for guidence. For installation design of your specific application, necessary certified drawings, at site consultancy service as well as maintenance and installations manuals will be provided by Cukurova without any charge without notice.

Specifications may change without notice.



CUKUROVA JENERATOR SANAYII TICARET A.S.

Izmir Factory
Aegean Free Zone
Boss Sokak
No:11, Gaziemir
Izmir Turkey

No:11 Gaziemir Izmir, Turkey Tel : +90 232 252 20 26 Fax: +90 232 252 20 27 lstanbul Export Sales Office Ebulula Mardin Çaddesi Maya Meridyen İş Merkezi Kat:4 No: 14 Akatlar Istanbul, Turkey Tal. : +90 212 352 70 90

Tel: +90 212 352 70 90 Fax: +90 212 352 12 77

E-mail : info@cukurovapower.com